

DAILY SPICES REPORT

15 Jan 2025

- JEERA
- DHANIYA
- TURMERIC



Kedia Stocks & Commodities Research Pvt. Ltd.





NCDEX Future Market Update

| Commodity | Expiry | Open | High | Low | Close | % Change |
|-----------|-----------|-----------|-----------|-----------|-----------|----------|
| TURMERIC | 17-Apr-25 | 14,472.00 | 14,620.00 | 14,200.00 | 14,522.00 | 0.15 |
| TURMERIC | 20-May-25 | 14,484.00 | 14,640.00 | 14,250.00 | 14,528.00 | -0.07 |
| JEERA | 20-Mar-25 | 22,510.00 | 22,750.00 | 22,400.00 | 22,695.00 | 0.71 |
| JEERA | 17-Apr-25 | 22,400.00 | 22,400.00 | 22,400.00 | 22,400.00 | -0.04 |
| DHANIYA | 17-Apr-25 | 8,566.00 | 8,834.00 | 8,456.00 | 8,562.00 | -0.30 |
| DHANIYA | 20-May-25 | 0.00 | 0.00 | 0.00 | 8,562.00 | -1.59 |

Spot Market Update

| Commodity | Place | Price | % Chg |
|----------------------------|-----------|-----------|-------|
| Jeera | उंझा | 23,724.10 | -0.17 |
| Jeera | जोधपुर | 24,450.00 | 0 |
| Dhaniya | गोंडल | 7,838.80 | -0.33 |
| Dhaniya | कोटा | 7,819.00 | 0.34 |
| Turmeric (Unpolished) | निजामाबाद | 13,403.85 | -0.61 |
| Turmeric (Farmer Polished) | निजामाबाद | 14,123.35 | -0.54 |

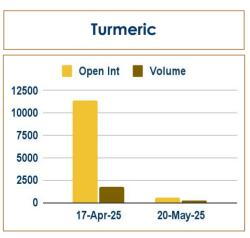
Currency Market Update

| Currency | Country | Rates |
|----------|------------|--------|
| USDINR | India | 86.57 |
| USDCNY | China | 7.33 |
| USDBDT | Bangladesh | 120.93 |
| USDHKD | Hongkong | 7.79 |
| USDMYR | Malaysia | 4.51 |
| USDAED | UAE | 3.67 |
| EURUSD | Europe | 1.03 |

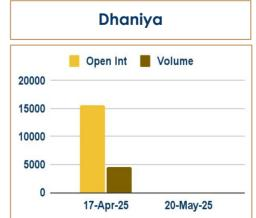
Open Interest Snapshot

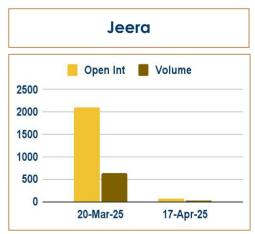
| Commodity | Expiry | % Change | % Oi Change | Oi Status |
|-----------|-----------|----------|-------------|----------------|
| TURMERIC | 17-Apr-25 | 0.15 | 0.04 | Fresh Buying |
| TURMERIC | 20-May-25 | -0.07 | 7.07 | Fresh Selling |
| JEERA | 20-Mar-25 | 0.71 | -12.80 | Short Covering |
| JEERA | 17-Apr-25 | -0.04 | 35.71 | Fresh Selling |
| DHANIYA | 17-Apr-25 | -0.30 | 5.95 | Fresh Selling |
| DHANIYA | 20-May-25 | -1.59 | #DIV/0! | #DIV/0! |

OI & Volume Chart



Disclaimer: http://bit.ly/2ziDavw





Page No. 2











Technical Snapshot



BUY JEERA MAR @ 22500 SL 22200 TGT 22800-23000. NCDEX

Spread JEERA APR-MAR -295.00

Observations

Jeera trading range for the day is 22270-22970.

Jeera prices gained on low level buying as shortage of stocks is contributing.

However, demand is low and the current export business is being met from the available stock.

The current season is expected to have similar production levels as last year due to better crop conditions and good sowing.

In Unjha, a major spot market, the price ended at 23724.1 Rupees dropped by -0.17 percent.

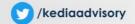
Trading Levels

| Commodity | Expiry | Close | R2 | R1 | PP | \$1 | S2 |
|-----------|-----------|-----------|----------|----------|----------|----------|-----------|
| JEERA | 20-Mar-25 | 22,695.00 | 22970.00 | 22840.00 | 22620.00 | 22490.00 | 22270.00 |
| JEERA | 17-Apr-25 | 22,400.00 | 22400.00 | 22400.00 | 22400.00 | 22400.00 | 22400.00 |

Disclaimer: http://bit.ly/2ziDavw









Technical Snapshot



SELL DHANIYA APR @ 8600 SL 8700 TGT 8500-8400. NCDEX

Spread

DHANIYA MAY-APR

0.00

Observations

Dhaniya trading range for the day is 8240-8996.

Dhaniya dropped mainly due to the off-season and good sowing reports of this year's crop.

Further, the cool weather is proving favourable for the crops, and there are no significant reports of damage.

With export opportunities yet to materialise, the market will now depend on the arrival of fresh crops.

In Gondal, a major spot market, the price ended at 7838.8 Rupees dropped by -0.33 percent.

Trading Levels

| Commodity | Expiry | Close | R2 | R1 | PP | \$1 | \$2 |
|-----------|-----------|----------|---------|---------|---------|---------|---------|
| DHANIYA | 17-Apr-25 | 8,562.00 | 8996.00 | 8780.00 | 8618.00 | 8402.00 | 8240.00 |
| DHANIYA | 20-May-25 | 8,562.00 | 2854.00 | 5708.00 | 2854.00 | 5708.00 | 2854.00 |

Disclaimer: http://bit.ly/2ziDavw









Technical Snapshot



SELL TURMERIC APR @ 14700 SL 15000 TGT 14400-14200. NCDEX

Spread

URMERIC MAY-APR

6.00

Observations

Turmeric trading range for the day is 14028-14868.

Turmeric gains amid concerns over slow growth of rhizomes and low yield estimates persist.

Harvesting has commenced in Karnataka and Andhra Pradesh and is expected to commence in Telangana after Makar Sankranti.

With the arrival of new crop likely to increase after Makar Sankranti, supply is expected to increase.

In Nizamabad, a major spot market, the price ended at 14123.35 Rupees dropped by -0.54 percent.

Trading Levels

| Commodity | Expiry | Close | R2 | R1 | PP | S 1 | S2 |
|-----------|-----------|-----------|----------|----------|----------|------------|-----------|
| TURMERIC | 17-Apr-25 | 14,522.00 | 14868.00 | 14696.00 | 14448.00 | 14276.00 | 14028.00 |
| TURMERIC | 20-May-25 | 14,528.00 | 14862.00 | 14694.00 | 14472.00 | 14304.00 | 14082.00 |

Disclaimer: http://bit.ly/2ziDavw

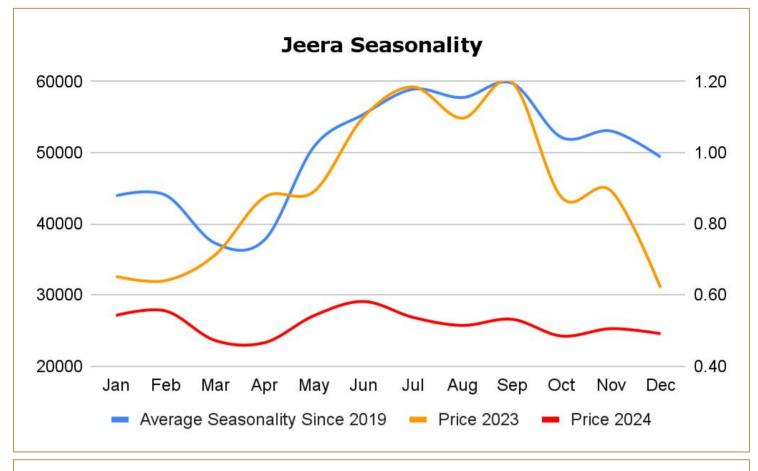


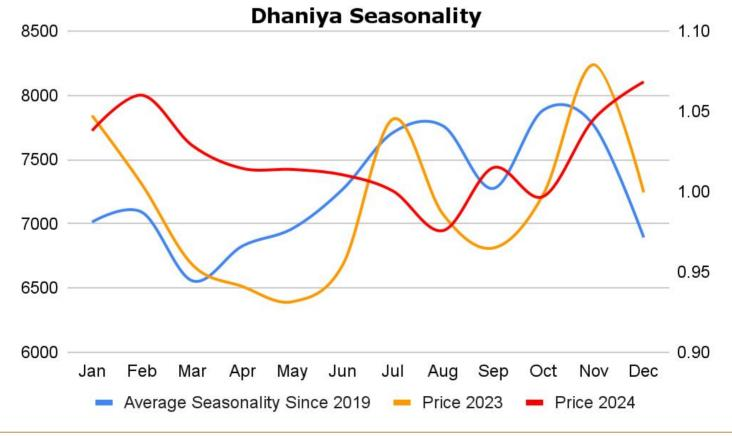








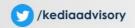




Disclaimer: http://bit.ly/2ziDavw

Page No. 6

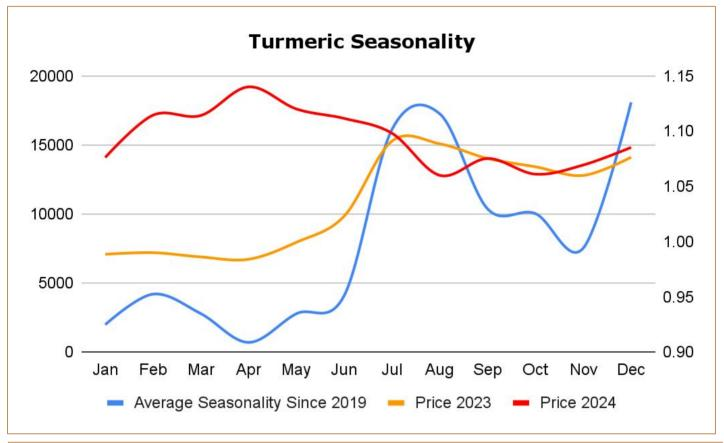


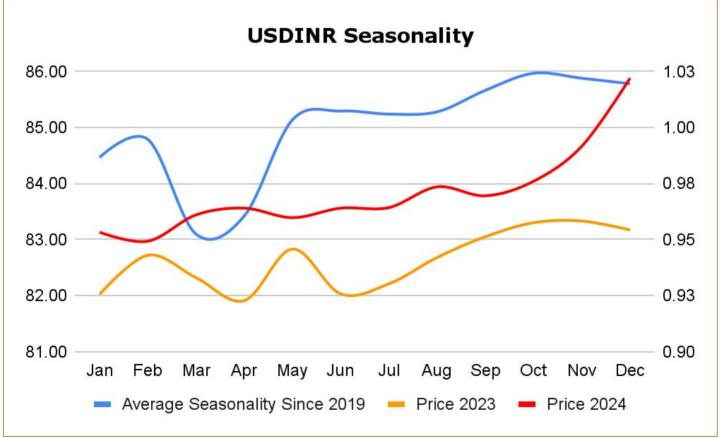












Disclaimer: http://bit.ly/2ziDavw













This Report is prepared and distributed by Kedia Stocks & Commodities Research Pvt Ltd. Our SEBI REGISTRATION NUMBER - INH000006156. for information purposes only. The recommendations, if any, made herein are expressions of views and/or opinions and should not be deemed or construed to be neither advice for the purpose of purchase or sale through KSCRPL nor any solicitation or offering of any investment /trading opportunity. These information/opinions/ views are not meant to serve as a professional investment guide for the readers. No action is solicited based upon the information provided herein. Recipients of this Report should rely on information/data arising out of their own investigations. Readers are advised to seek independent professional advice and arrive at an informed trading/investment decision before executing any trades or making any investments. This Report has been prepared on the basis of publicly available information, internally developed data and other sources believed by KSCRPL to be reliable. KSCRPL or its directors, employees, affiliates or representatives do not assume any responsibility for or warrant the accuracy, completeness, adequacy and reliability of such information/opinions/ views. While due care has been taken to ensure that the disclosures and opinions given are fair and reasonable, none of the directors, employees, affiliates or representatives of KSCRPL shall be liable for any direct, indirect, special, incidental, consequential, punitive or exemplary damages, including lost profits arising in any way whatsoever from the information/opinions/views contained in this Report. The possession, circulation and/or distribution of this Report may be restricted or regulated in certain jurisdictions by appropriate laws. No action has been or will be taken by KSCRPL in any jurisdiction (other than India), where any action for such purpose (s) is required. Accordingly, this Report shall not be possessed, circulated and/ or distributed in any such country or jurisdiction unless such action is in compliance with all applicable laws and regulations of such country or jurisdiction. KSCRPL requires such a recipient to inform himself about and to observe any restrictions at his own expense, without any liability to KSCRPL. Any dispute arising out of this Report shall be subject to the exclusive jurisdiction of the Courts in India.



KEDIA STOCKS & COMMODITIES RESEARCH PVT LTD

Mumbai, India

SEBI REGISTRATION NUMBER - INHO00006156

For more details, please contact: +91 93234 06035 / 96195 51022

Email: info@kediaadvisory.com